WINDOW STATES OF THE PROPERTY OF THE PROPERTY

INDUSTRY INSIGHT:

"This is a really interesting report. Masses of really interesting information."

NICK DUTTON, CEO BRISANT SECURE

"This report is a definitive look at long-term trends and the here and now, produced by two window & door industry experts. It's likely to become an invaluable reference for businesses that want to understand the market and where it's likely to go next."

ROB MCGLENNON, MD, DECEUNINCK UK

"Amidst the fog of PR hype and competing opinions, it's not been easy to see where the market is going. So, the publication of this report is to be welcomed. It establishes the facts and trends very clearly. The trend is strongly towards aluminium, accelerated by new competition which has forced more product development in the last two years than in the previous 20."

ROGER HARTSHORN, CEO, GARNALEX.

"You certainly know how to get a debate going in the industry. Our Sheerline aluminium window and door sales are very strong, in fact in a PVC market that's down 15-20% year on year Aluminium is up for us by 25% so bucking the current market trends."

ROY FROST, GROUP MD, GJB GROUP

MARKET TRANS TRANS 2024

"Very interesting and well put together. No blocks of text, as no one reads anything anymore, so good and clear."

BARRY SHEVLIN, MD, GLOBAL HOME IMPROVEMENTS.





CONTENTS

03	Introductions & foreword	15	PVCu Flush Casements
04	Window materials debate - What it's about and why?	17	PVCu Vertical Sliders
06	Fabricator & Installer Trends	18	Wood 2006-2023
80	Aluminium 2006-2023	19	Composite Doors
09	Aluminium volume and value	20	Fabricator & I <mark>nstaller</mark> Material Trends
11	Aluminium Bifolds & Sliders	22-23	Proportion of firms installing each window material by region
12	PVCu 2006-2023	24-25	What do the trends tell us?
13	PVCu volume and value		





windowbase

talk to your next customers ••••••

WindowBASE was set up in 1994 as a prospect database to help companies find new customers and grow and research their markets to improve their sales targeting and marketing.

New companies pop up, merge, split into smaller businesses, or die. People join, leave, change jobs, and the products and brands they use also change. The industry is complicated and constantly changing, so a prospect database must be dynamic too: up to date, reliable and easy to use.

The total number of firms in the database follows the rise and fall of market trends; increasing from 8729 in 2001 to a peak 14,629 in 2017, before falling back to over 13,200 in 2023.

The report's analysis shows how much has changed in the last 20 years nationally and regionally, by type of business and by window material.



Mike Rigby
CEO of MRA Research &
Founder of WindowBASE



Chris Brunsdon
CEO of Tommy Trinder &
Founder of Framepoint



From one-man bands to nationals and from the highlands to the Channel Islands, Tommy Trinder has established itself as the go to app for installers looking to add zip to their sales process.

This report shares insights gleaned from analysis of more than 80,000 items quoted on Tommy every month, by 550 of the UK's leading window firms.

The picture that emerges is one of dizzying complexity; of installers juggling a vast array of materials, colours, and options in order to shore up conversion rates and keep growth on track.

One thing's for sure – long gone are the days when windows were white, and handles were gold.



WINDOW MATERIAL DEBATE, WHAT'S IT ABOUT & WHY?

Some treat trends like fashions; extras you can take or leave that make little difference.

But finding your business on the wrong side of a trend or being among the last to wake up to it can be expensive and damaging.

This report tells the story of three window materials, and the story's not over.



Aluminium is the specifiers' material of choice for commercial projects, facades and tall buildings but it lost housing to PVCu in the 1980s and aluminium had just a toehold in retail.

At the end of the 90s, timber was nobody's choice. Its short life, high maintenance and poor performance made it easy for PVCu.

Few would have bet on its revival.

PVCu was on a winning streak at the end of the 90s, replacing what could be replaced of the housing stock at the rate of 3.5% a year. But what would happen after PVCu had replaced everything that could be replaced – estimated to happen by the mid-2000s?

Building too few homes while the population grows creates strong latent demand which drives up house prices. It's harder then for younger people to get on the housing ladder. But it's also hard for the Have Nots, under 50s homeowners with mortgages and big outgoings, to spend on improving their properties. Meanwhile the Haves, the mortgage-free or nearly free over 50s, gain from ever increasing prices that accumulates housing wealth that transforms their outlook and spending.

The Have Nots may earn more, but with greater outgoings there is little to spare for home improvement.

Money is tight, so when they need to replace their windows or doors, colour, style, and performance are secondary to price. Their installers' supply chains are affected by the choice and because price is a far higher priority for their end customer there is significantly less value and margin throughout the supply chain.

The Haves, generally over 50s homeowners who've paid off or nearly paid off their mortgages, have been benefitting hugely from 20 years of rising house prices and accumulating housing wealth. The Haves account for over 90% of UK savings and pensions, and the over 65s in particular

had £2.2 trillion in mortgage-free housing wealth in 2023 (source Savills). The Haves are the Bank of Mum & Dad. Innovation in the industry is focused on satisfying their wants. Price is secondary because whatever they want they can afford, and whatever they invest in their property is rapidly paid down by rising house prices. This group is the premium market, and in all home improvement categories the premium market has expanded by volume. Twenty years ago premium markets accounted for between 10-20% of market volume depending on the market. After 20 years it's grown to 20-33%.

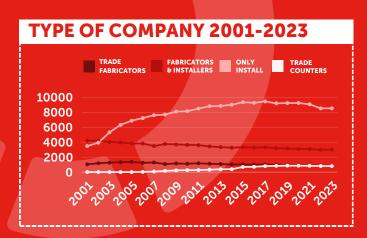
And, like Apple's share of the smartphone market, its share of value is greater still.

Much more money flows through the Haves' supply chain, and in downturns the Haves are far less affected.

Premium installers, the leading window companies, sell much more aluminium, timber, and top end PVCu than installers who sell to the Have Nots. Follow the money! It matters who you sell to, what you sell them, and what prices you sell at.




FABRICATOR & INSTALLER TRENDS



COMPANY BY REGION 2006-2023

Every region apart from NI has seen a decline in window companies.







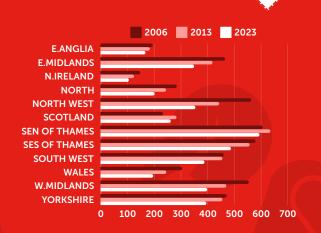
Number of installers grew steadily until

2017
but then started to fall.



INSTALLERS: GIONAL BREAKDOWN 2006 2013 2023 **E.ANGLIA E.MIDLANDS** N.IRELAND NORTH **NORTH WEST SCOTLAND SEN OF THAMES SES OF THAMES SOUTH WEST** WALES W.MIDLANDS YORKSHIRE 1000 1500 2500 2000

FABRICATORS:

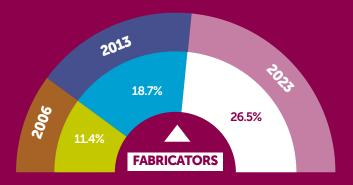


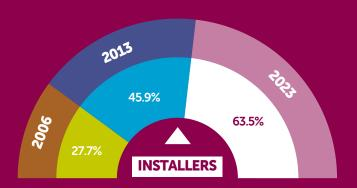


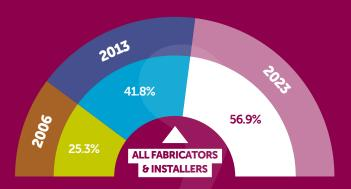


ALUMINIUM

Aluminium is on a roll, but its challenge is to keep on improving energy efficiency, as regulations are ratcheted up, without adding disproportionately to the effort and cost of achieving those improvements.





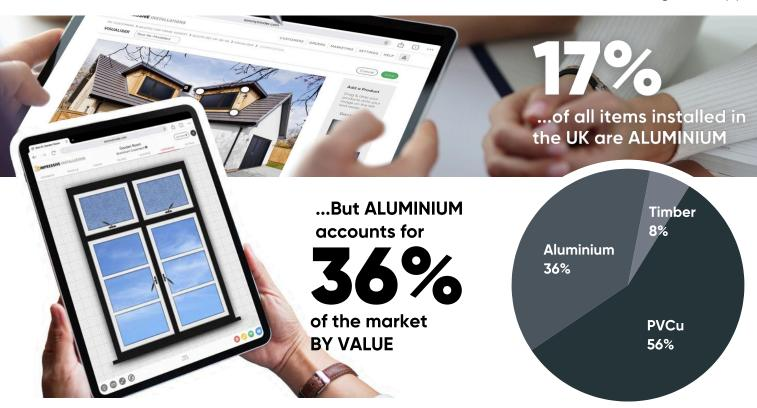


% Companies fabricating/installing aluminium

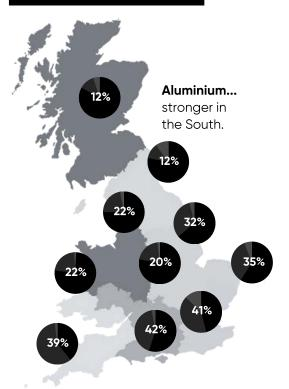




Hard data from the UK's leading sales app.



ALUMINIUM MARKET SHARE BY REGION (VALUE £)



Aluminium market share by value (£) based on analysis of the last 700,000 items quoted on Tommy Trinder by 500 window firms.

DO YOU SELL ALUMINIUM?

...of installers sell aluminium up from **78%** 1 year ago



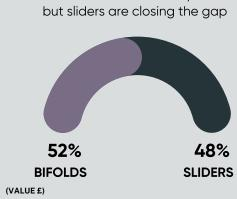
ON TREND -STEEL LOOK



19% of aluminium entrance doors are 'steel look' profile

BIFOLDS VS SLIDERS

Bifolds still ahead,



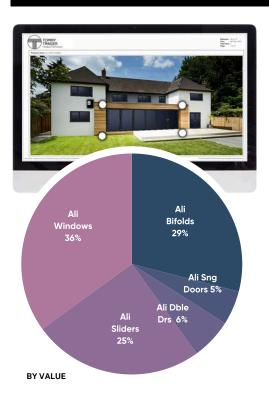






Hard data from the UK's leading sales app.

ALUMINIUM BIFOLDS MARKET SHARE



ALUMINIUM BIFOLDS account for

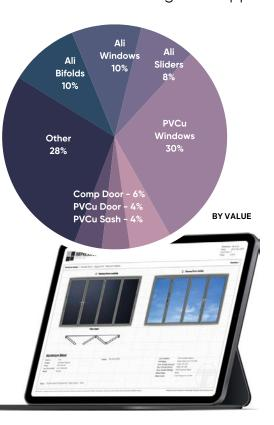
10%

...of the total UK windows & doors market.

...And ALUMINIUM BIFOLDS account for

29%

...of the UK aluminium windows & _____ doors market.



SELLING PRICE PER DOOR LEAF - INSTALLED

NATIONAL AVERAGE SELLING PRICE

E11091

ALUMINIUM BIFOLDS COLOUR

Agate Grey 3%
Other Greys 3%
Cream 1%
Brown 1%

E1218

E1218

E1238

Agate Grey 3%
Other Greys 3%
Cream 1%
Brown 1%



Other Greys 3% are anthracite grey!
Brown 1%

Black
14%

White
25%

BIFOLDS VS SLIDERS

Bifolds still outselling sliders ..but getting close



BIFOLDS SLIDERS

54% 46%

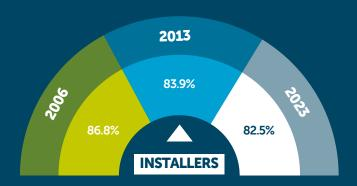
DO YOU SELL ALUMINIUM BIFOLDS?

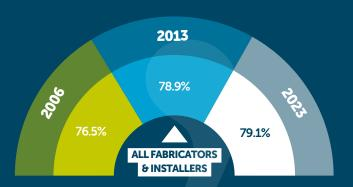
84% ...of installers sell an ali bifold.

PVCU

PVCu's challenge is to step up and speak out to differentiate itself clearly in the public's perception, from the scourge of unsightly waste mountains and the floating debris islands of single use plastics and make its case? It's a long life, low maintenance, readily recyclable, energy efficient, sustainable building material. But do people know that?







% Companies fabricating/installing PVCu





Hard data from the UK's leading sales app.



PVCU MARKET SHARE BY REGION (VALUE £)

PVCu has regional strongholds, but is losing the battle to aluminium in the capital and home counties.

WSALSEY (by 4 two Out)

Only..

of PVCu

white

casements

are smooth

PVCu market share by value (£) based on analysis of the last 900,000 items quoted on **Tommy Trinder** by **500** window firms.

80%

58%

49%

COLOUR

47%

...of PVC windows are foiled; flush casements are **81% foiled.**

ON TREND: FLUSH FRENCH DOORS

of PVCu French Doors are flush sash.



FLUSH CASEMENTS MATTER

24%

...of all PVCu window sales are flush casements.

62% of installers now sell flush





Hard data from the UK's leading sales app.



PVCU FLUSH SASH - MARKET SHARE BY REGION / PVCU FLUSH CASEMENTS MARKET SHARE

The proportion of

PVCu casements

that are flush sash

varies considerably

by region.

COLOUR

81%

....of **FLUSH CASEMENTS** are foiled!



DO YOU SELL PVCU FLUSH CASEMENTS?

54%

...of installers that sell PVCu offer a Flush Casement.



Agate
Grey
15%

Other
Foils
19%

Grey
7%

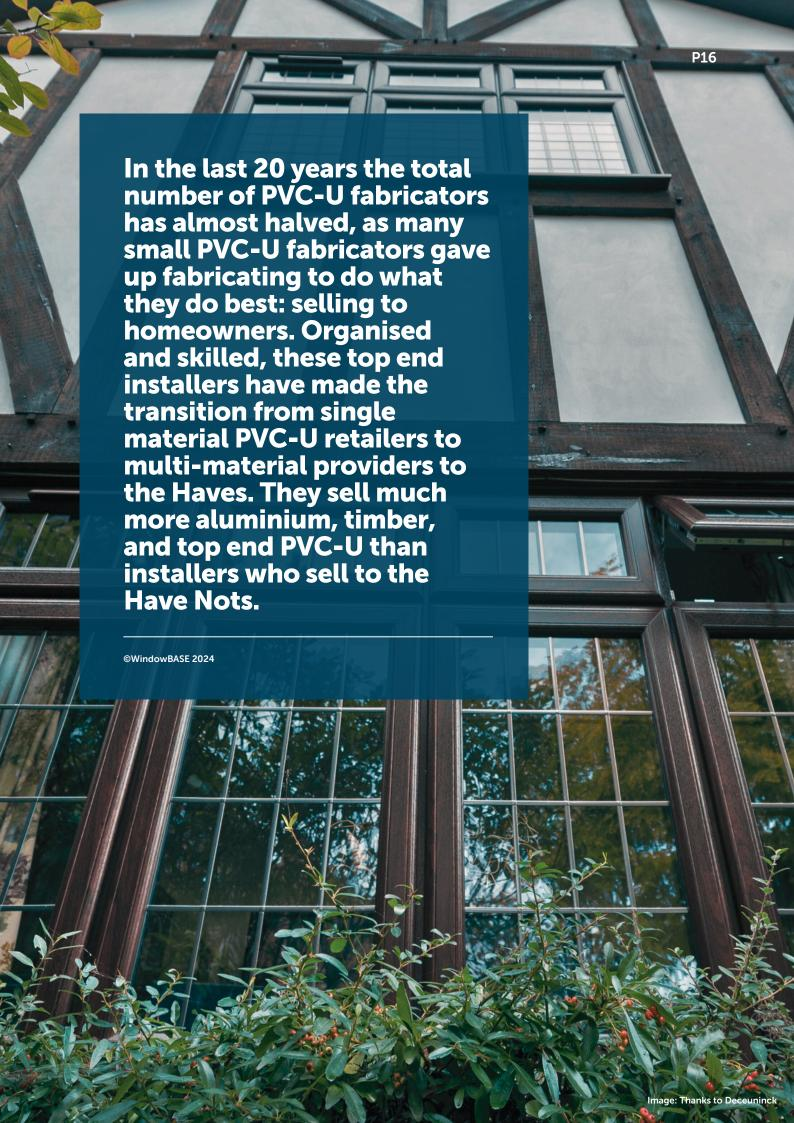
Grey
7%

TRENDING...

7%
...of all
PVCu
Double
Doors are
Flush Sash



©TommyTrinder.Com Ltd 2024





Hard data from the UK's leading sales app.



PVCu Sash 10% **PVCu Casements** 78%

90%

...But VERTICAL SLIDERS account for

of the market **BY VALUE**

PVCU VERTICAL SLIDER SELLING PRICES

NATIONAL AVERAGE SELLING PRICE

£1178 Average installed selling price £1261 for PVCu vertical sliders £1175 Average installed selling price

ex VAT based on analysis of the last 270,000 items quoted on Framepoint® by 480+ window firms.

PREMIUM FEATURES MATTER

Astragals	53%
Thru' Horn	52%
Foiled	46%
Mech Joints	27%
Deep Btm Rail	20%

£1099





Horn exclusively from Roseview

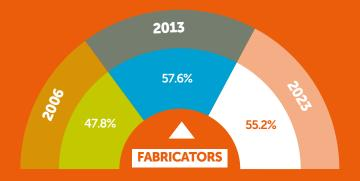
DO YOU SELL PVCU **SASH WINDOWS?**

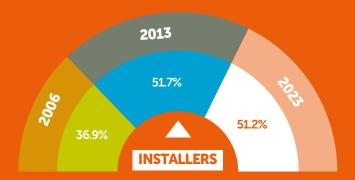
...of installers have a Vertical Slider in their range

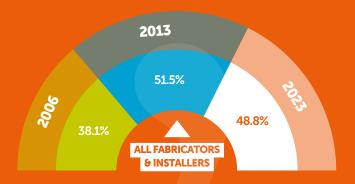


WOOD

Timber's challenge is that few people remember, or perhaps have the stomach for, the necessary maintenance over its 60year expected lifetime. **Even light maintenance of** the outside and inside of a property after the first 10 years will be very expensive (eye wateringly expensive if you're not expecting it?). And without regular light maintenance, heavier and much more costly repair and restorative work will be required at some point. Will the owners, or new owners, be prepared to put in the time and effort themselves, or pay a professional?







% Companies fabricating/installing timber





Hard data from the UK's leading sales app.



36%
Composite
Doors

26%
PVC
Doors

13% Patio/Bi 25% PVC Dble Doors

TOP 10 MOST POPULAR BRANDS ON TOMMY TRINDER

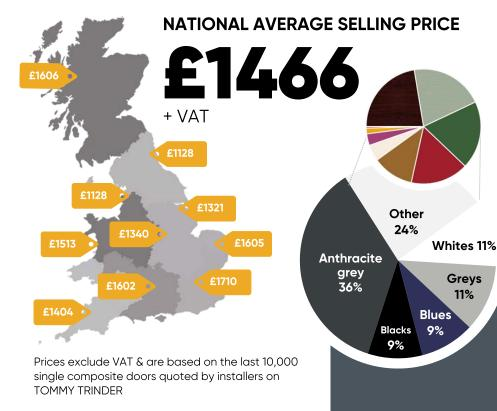


TRENDING STYLES



12% are contemporary

AVERAGE PRICE PER DOOR - INSTALLED



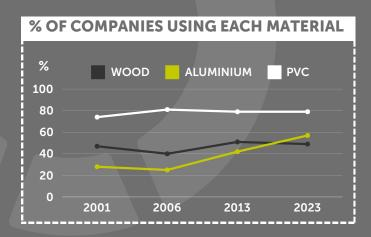
COLOUR

36%

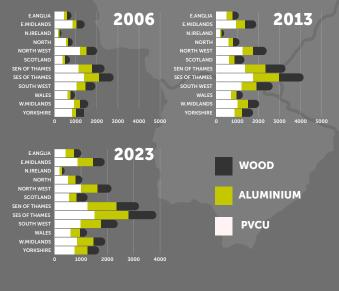
ARE ANTHRACITE

Colour choices remain more conservative than you'd think.

FABRICATOR & INSTALLER **MATERIALS**



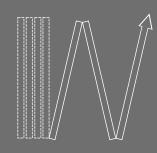
NUMBER OF FIRMS INSTALLING WINDOW MATERIAL BY REGION





Steady drop in firms using TIMBER since 2015

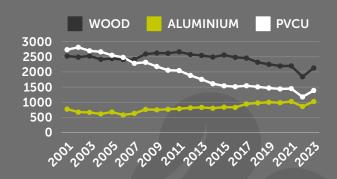
just under of firms use PVCu



Strong growth in aluminium since



FABRICATORS:



The number of PVCu fabricators has almost halved since 2002. The number of Aluminium fabricators has grown by almost 50% since 2005.



Three times as many installers sell aluminium now as in 2001. Many of these leading window companies were once small PVC-U fabricators. An increasing number of large PVC-U fabricators make aluminium too.

PROPORTION OF FIRMS INSTALLING EACH WINDOW MATERIAL:

- The percentage of firms installing PVCu has fallen significantly in every region since 2006.
- The percentage of firms installing aluminium has risen significantly in every region since 2006.
- Trends in timber are mixed with the percent of firms installing timber falling in four regions since 2006, while being broadly stable in the other eight regions.

SCOTLAND

	2006	2013	2023
PVC:	53.5%	45.9%	43.9%
ALU:	16.7%	19.3%	22.8%
TIM:	29.8%	34.8%	33.3%

NORTH WEST

	2006	2013	2023
PVC:	61.0%	52.7%	47.0%
ALU:	14.7%	20.7%	28.4%
TIM:	24.6%	26.5%	24.6%

NORTH

	2006	2013	2023
PVC:	63.5%	53.3%	48.8%
ALU:	12.5%	19.7%	27.1%
TIM:	24.0%	27.0%	24.1%

N.IRELAND

	2006	2013	2023
PVC:	54.8%	48.2%	50.9%
ALU:	17.1%	22.4%	25.5%
TIM:	28.0%	29.4%	23.6%

WEST MIDS

	2006	2013	2023
PVC:	58.8%	50.3%	44.7%
ALU:	17.8%	24.1%	32.1%
TIM:	23.4%	25.6%	23.1%

EAST MIDS

	2006	2013	2023
PV	C: 60.5%	50.3%	46.4%
ALI	J: 13 .5%	21.6%	30.4%
TIA	4: 26.0%	28.1%	23.2%



PROPORTION OF FIRMS INSTALLING EACH WINDOW MATERIAL:

- Aluminium has always been popular in the South and in 2023 34.5% of firms in S.E. North and 34.2% in S.E. South installed aluminium.
- A high percentage of firms in NI (50.6%), Wales (49.3%) and North (49.1%) installed PVCu.
- A higher percentage of firms in Scotland installed timber than in other regions.

YORKSHIRE

	2006	2013	2023
PVC:	58.9%	50.1%	45.7%
ALU:	13.9%	19.9%	28.7%
TIM:	27.3%	30.0%	25.7%

WALES

	2006	2013	2023
PVC:	63.7%	55.6%	48.9%
ALU:	14.7%	21.3%	29.9%
TIM:	21.7%	23.1%	21.3%

S.E. NORTH

	2006	2013	2023
PVC:	48.6%	41.6%	39.0%
ALU:	26.6%	29.7%	34.4%
TIM:	24.8%	28.7%	26.6%

EAST ANGLIA

	2006	2013	2023
PVC:	56%	46.6%	40.7%
ALU:	18.7%	26.2%	32.5%
TIM:	25.3%	27.2%	26.8%

SOUTH WEST

	2006	2013	2023
PVC:	54.6%	44.9%	41.7%
ALU:	21.3%	27.0%	32.0%
TIM:	24.1%	28.1%	26.3%

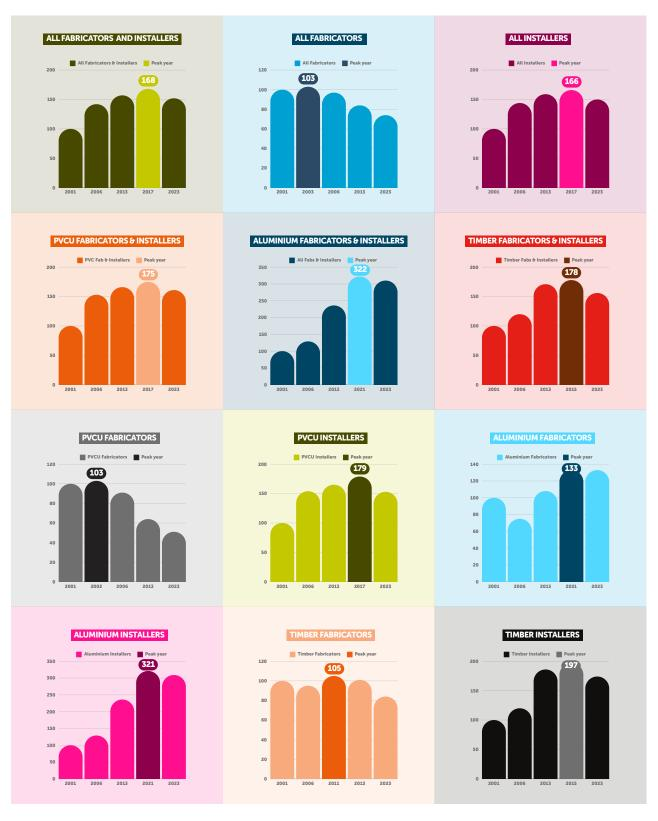
S.E. SOUTH

	2006	2013	2023
PVC:	50.2%	42.0%	39.2%
ALU:	25.7%	29.8%	33.9%
TIM:	24.1%	28.1%	26.9%



WHAT DO THE TRENDS TELL US?

Trend summaries by type of firm – indexed on 2001





WHAT DO THE TRENDS TELL US?

Timber's early 2000s revival with designed-to-last premium windows made with factory-painted engineered-timber appealed to homeowners looking for the natural beauty of wood, and it has become a staple with top end installers.

Aluminium's revival, after 20 years on the fringes of the domestic market, started with the premium market's love affair with slimframed big-vista sliding patio doors. Since 2019, it's gone into overdrive with Garnalex' comprehensive investment in extrusion, new systems designs, fast service, colour on demand, and a seamlessly integrated range. Three times as many installers sell aluminium now as in 2001, and many PVCu fabricators now make aluminium too.

Faced with the prospect of market saturation by the mid 2000s, PVCu systems companies turned to wants not just needs, and improved their systems to attract homeowners with better energy efficiency and more attractive windows and doors.

But the turning point for PVCu came a decade later when the Haves fell first for Residence 9's stylish flush windows and wide colour choice, and then for Deceuninck's big-bet investment in colour on demand.

In the last 20 years the total number of PVCu fabricators almost halved as many small PVCu fabricators gave up fabricating to focus on what they were best at: selling to homeowners. Organised and skilled, these top end installers have made the transition from single material PVCu retailers to multi-material providers of high-end compatible aluminium, timber and PVCu windows and doors to the Haves. These top-end installers with their own showroom and two or more fitting teams are the playmakers shaping today's market and the products and materials we use.







INDUSTRY INSIGHTS:

"An insightful report on the window and door market and how the sector has evolved over the years in areas of innovation, material, colour, attitudes and much more. If you need answers to the big questions about the industry, products, companies, long term trends, regional differences, and prices then this is the 'goto' report. Compact, authoritative, and interesting."

LUCIA DI STAZIO, GROUP MARKETING STRATEGY & COMMUNICATIONS DIRECTOR, ENCON GROUP

"This 26 page WindowBASE-Tommy Trinder Windows & Door report is authoritative and packed with accessible facts and useful insights. And it's easy on the eye. Keep it handy for your marketing and business planning!"

ANDY BALL, CEO, BALLS2MARKETING

"The UK fenestration sector, unlike the European and US markets, has, until now, been lacking genuinely useful and actionable research and data. This is important for business owners to make informed decisions and to act on them, rather than go simply on gut instinct. This report is going to allow many to action and execute on decision which may very well be key in the coming 12 months."

JASON GRAFTON-HOLT, FOUNDER, THE DOUBLE GLAZING BLOGGER

"Great report. Good read."

CHRIS TAHMASABY, CHIEF EXECUTIVE OFFICER, ICAAL.



T: 01453 845 717

E: info@windowbase.info

WindowBASE is a brand of MRA Data Services 18 Market Street, Wotton-under-Edge Gloucestershire, GL12 7AE



T: 0117 3637370

E: hello@tommytrinder.com